

SOCIAL STORY

Taxi/Automobile - Multilevel Parking - International-Departures











































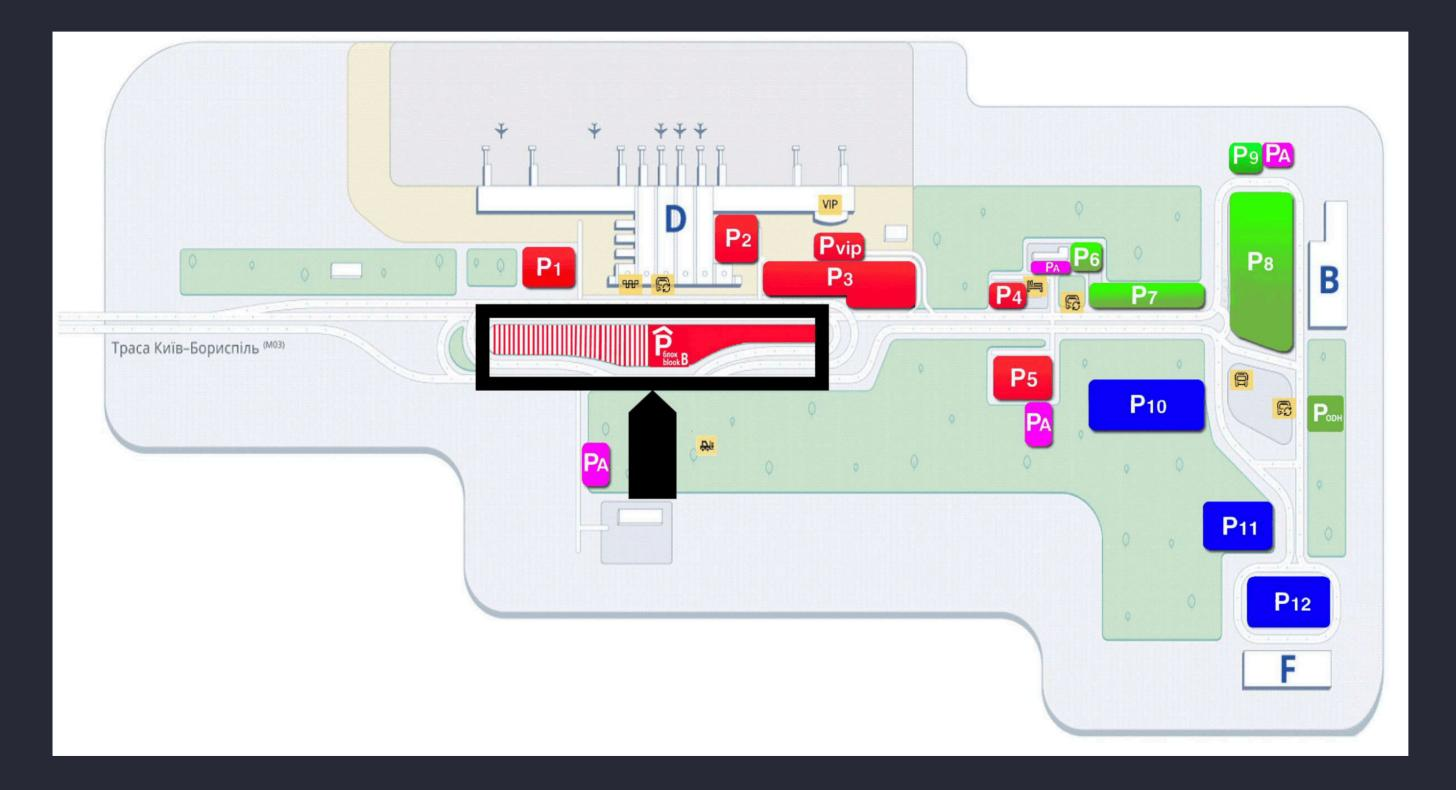




I have to clarify the rules of check-in for my flight in advance on the website of the airline which services I am using



I am on the third level of the multilevel Parking

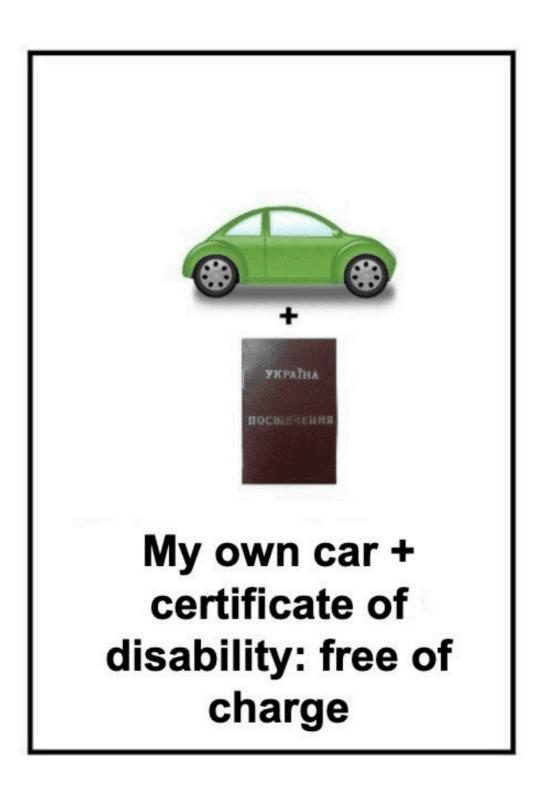


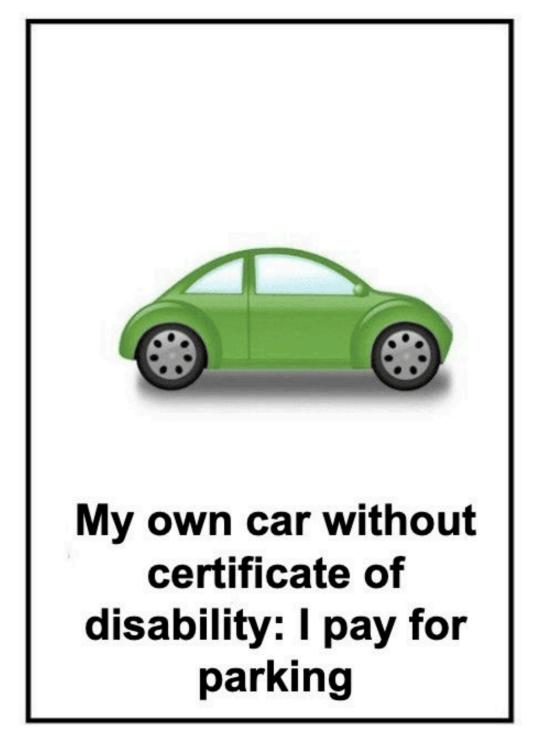


Payment for parking



Taxi: no payment is required









If I am driving a car and not arriving by taxi, I will receive a ticket with a parking time countdown at the entrance. It is important to keep this ticket

I will pay for parking when I take my car back





If I have a certificate of disability, I will park my car in a parking space for people with special needs





491-741

Micця Spaces



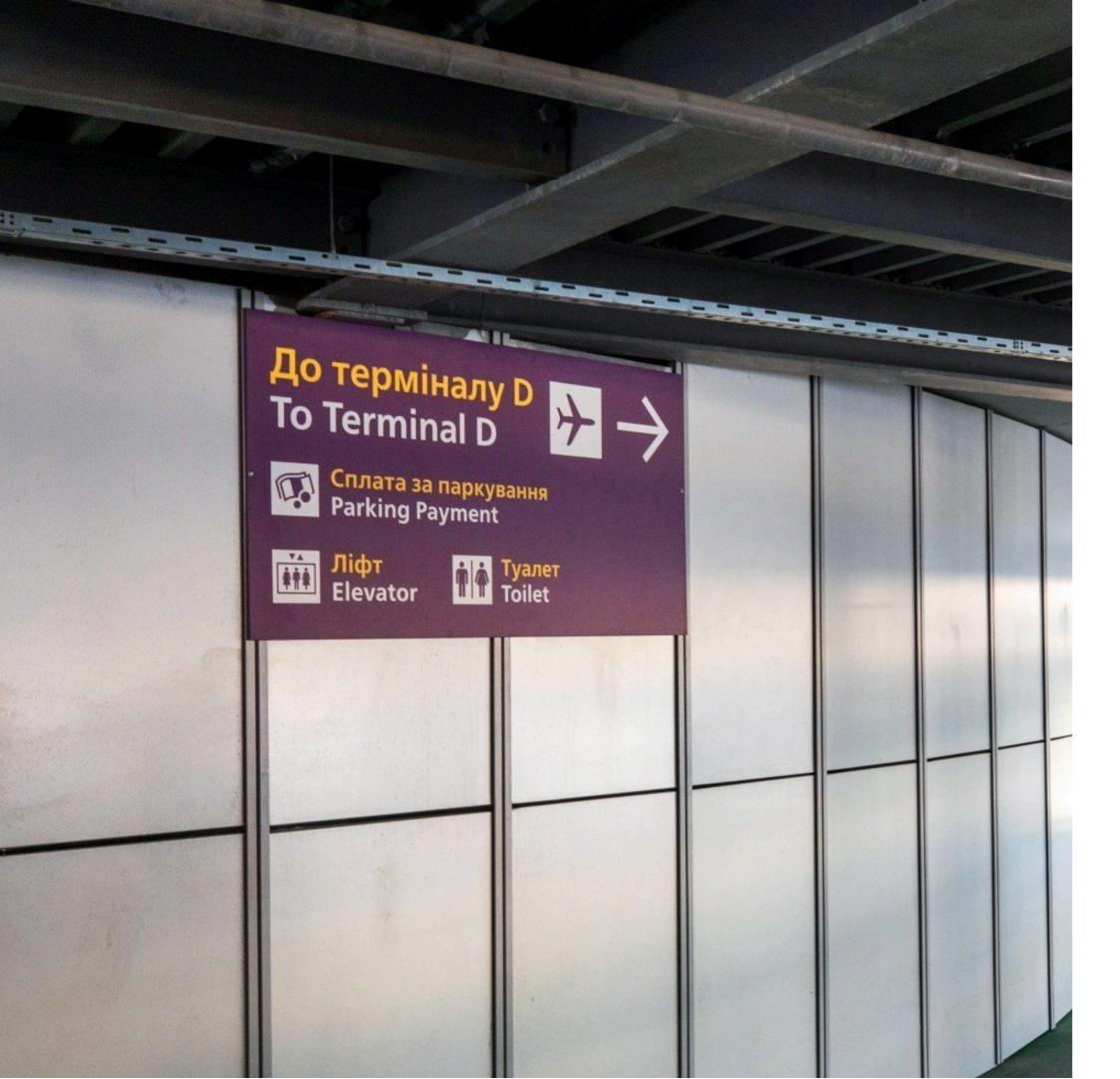


Uber



Посадка в машини за викликом Ridesharing Pickup Point

If I do not have a certificate of disability, I will park in public spaces





I am wayfinding by signs and looking for an exit from car parking to the Terminal D






I am coming to an exit - the doors are opening automatically



I am in the covered passage area from the car park to Terminal D







The third level of the car park = the second floor of the airport



Вильоти по Україні (есі авіакомпаніі)

Domestic Departures (all airlines)



Uber

Ridesharing Pickup Point

uklon uklon

Spaces





My flight and the check-in desk for it are shown on the information boards






I am coming to the exit

The doors are opening automatically



I am walking straight along the covered walkway









When I leave the covered walkway I enter the second floor of the Terminal D



I am going up to the third floor by escalator or lift










I am on the third floor of the Terminal

I am coming to the information board

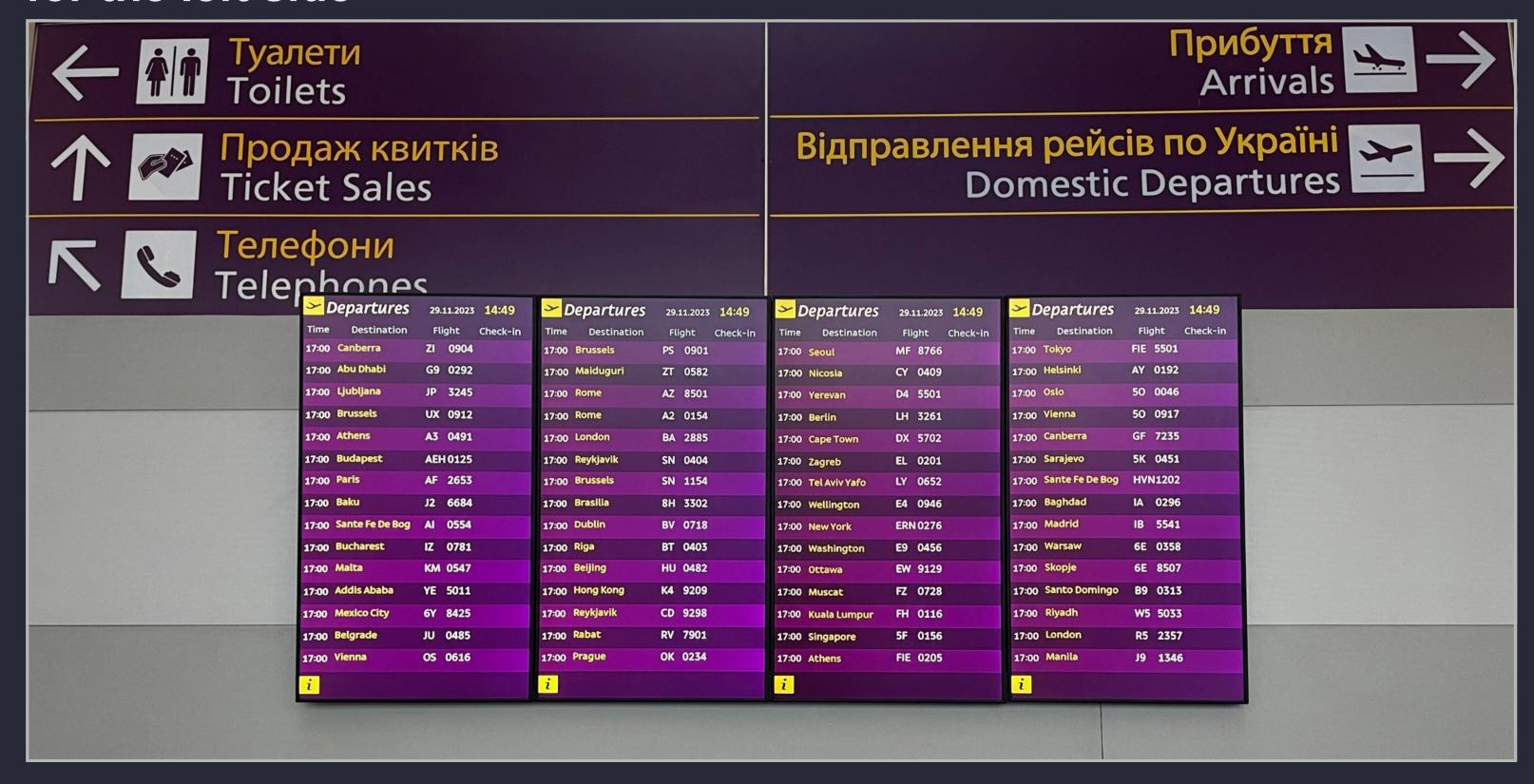




My flight number, its departure time and check-in desk are shown on the information board



There are 2 more information boards for the right side and for the left side







There is information desk below the board

I can ask questions here to clarify information





There are numbers of check-in counters above them

I am following the information signs

I am finding my check-in counter number and I am coming to it





The queue is standing along stretch barrier taps


I am not going over the barrier






I am waiting in a queue





If I feel unwell, I will ask an airport employee for help





When it is my turn, I am near the check-in counter

I say hello or use alternative communication cards if possible






I am giving my passport to the airline representative



If I have luggage, I put it on a special belt, I can see its weight









The airline official is attaching a luggage tag to my suitcase





The luggage is moving along the belt

Later it will be loaded into the plane



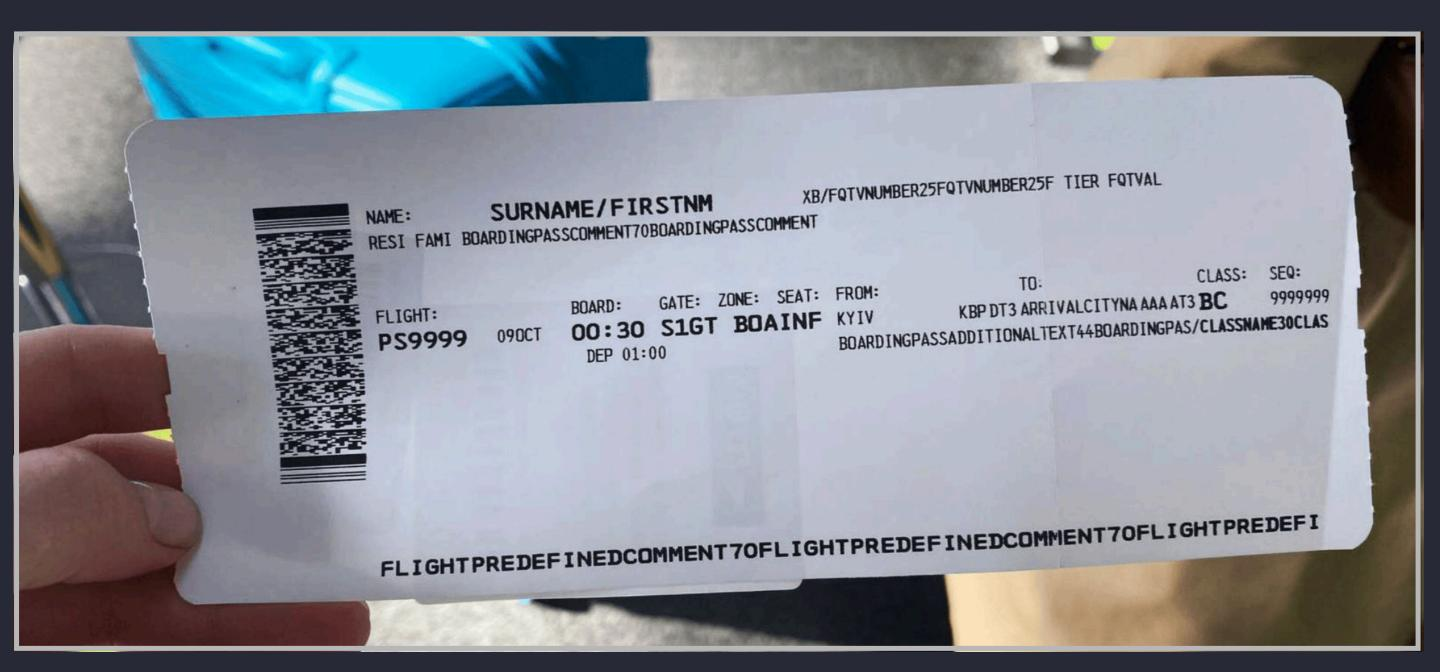


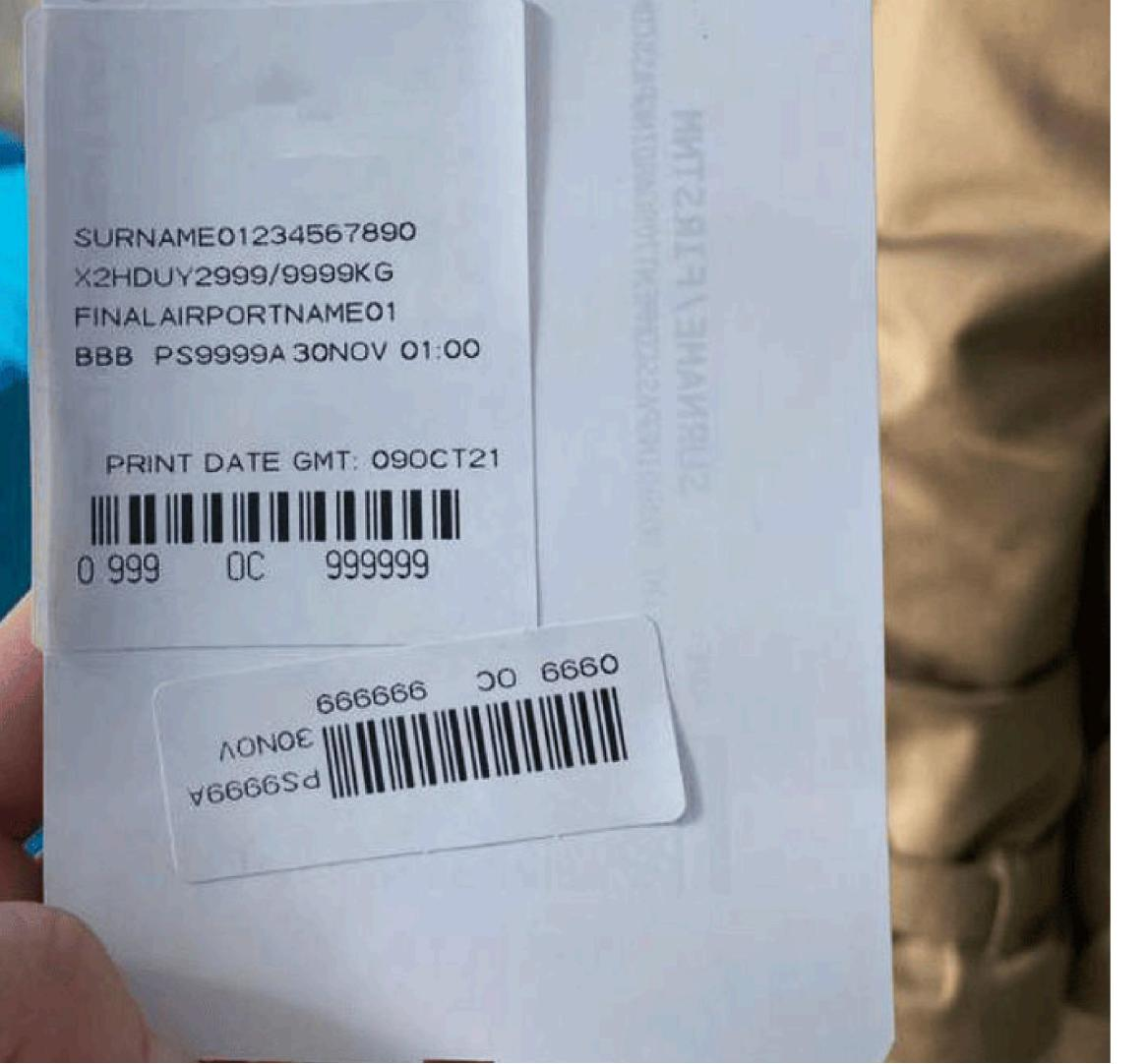
They are also attaching a tag to my hand luggage



I am given a boarding pass

There are the gate number, boarding and departure time there







I receive stickers with a barcode and information about my baggage

It is important to keep these stickers till the end of the journey



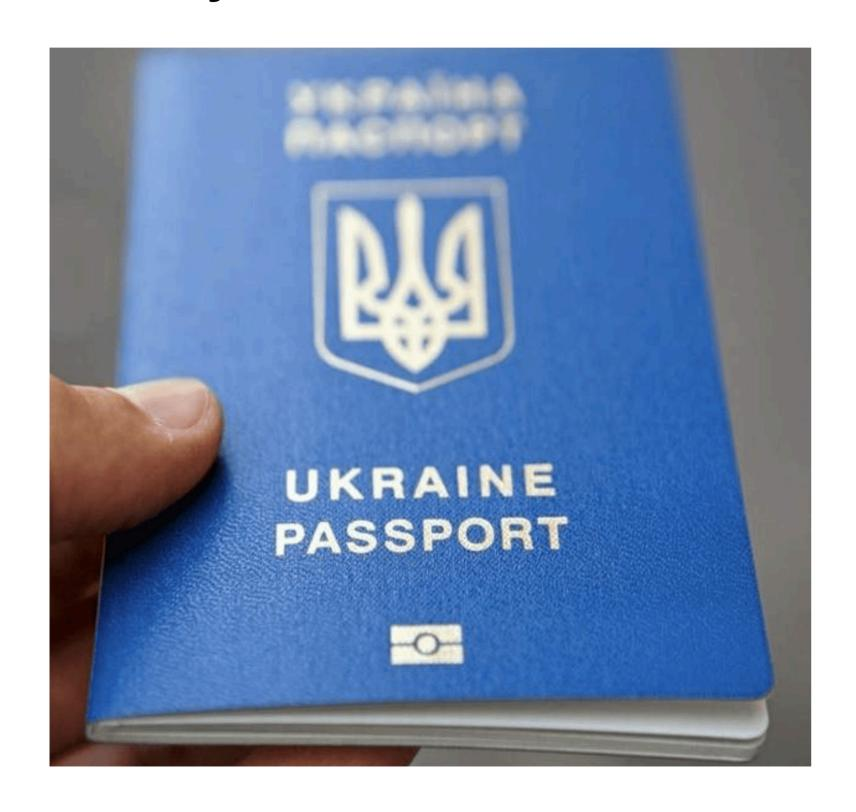


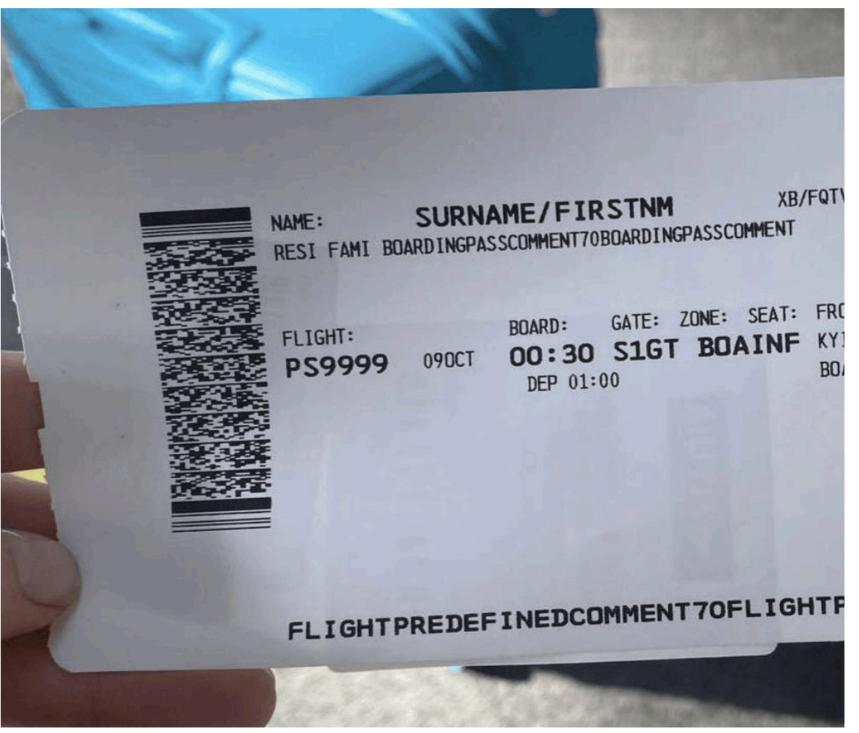
I am going to aviation security control

I can choose a passage for passengers with disabilities or passengers with children



I am showing my passport and my boarding pass to the aviation security officer









They are checking for prohibited items here

The full list of prohibited items is available <u>here</u>





I am putting my outerwear, hand luggage, electronic devices in containers

After screening, I will take them back







All electronic devices must be placed in separate containers


I will take them back after screening



If I am asked to take off my footwear, I will take it off and put shoe covers on













I am putting my footwear into a container





I am putting the containers on the belt





I am walking through a metal detector

It may beep if I have metal objects





Aviation security staff can do screening with a special device or manually

This is a standard procedure

I am calm





I am taking my things back

I am going to pass passport control





There may be a queue

I am waiting calmly

The queue can be very long

If I feel unwell, I inform the airport staff about it

If I can, I wait for my turn





I am giving my passport to the passport control officer

The passport control officer can look at my face closely

I am calm





I have to look into the camera when asked

This is a standard procedure





When the passport control officer gives me my documents, I take them and leave the passport control area





I am entering the boarding gate area

I see gate numbers and displays with flight information





I can get all the information I need from the information boards

Information boards are on the walls and columns of the departure hall

I find my gate number and go there



Gates D12-D16 are on the floor below, I can go down by escalator or lift







Gates D1A-D1B-D1C are on the floor below, I can go down by escalator or lift





I can use the services in the business lounge - the service is paid







I can buy something in Duty free shops







I am going to board an aircraft

I am not coming to the door while it is closed

Boarding may be delayed

I am waiting calmly and do not worry






I am calmly waiting for the time to board the plane

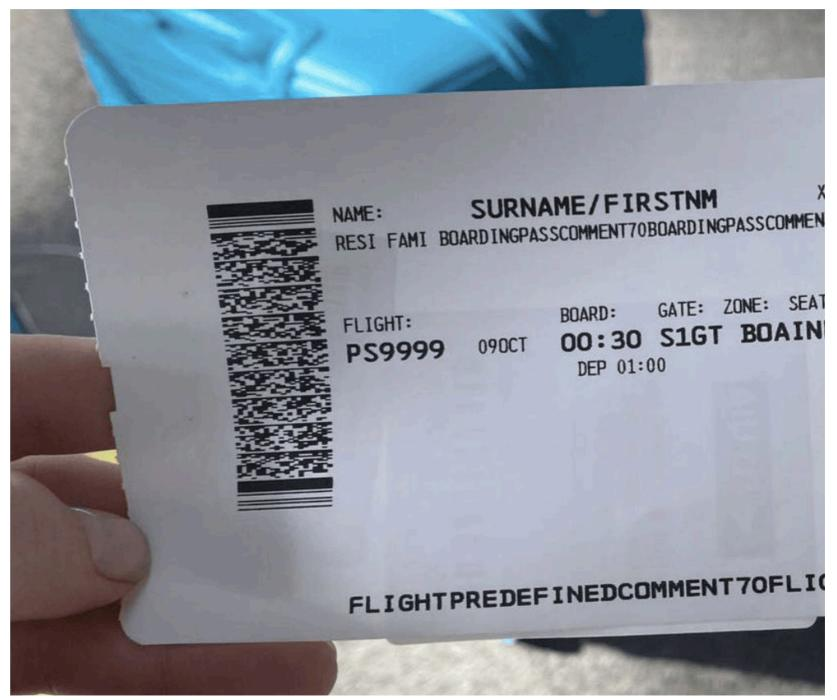
There may be a queue



I am showing my passport and boarding pass to the airline official

He/she is passing me to board the plane











My boarding pass must be scanned




If my gate is on the first floor, an apron bus will take me to an airstair









If my gate is on the second floor, I am directed to an aircraft airstair through a passenger boarding bridge, either through an exit to an apron bus, or on foot to the aircraft - the route depends on the airline









I am on the plane - I will have a happy flight

