

SOCIAL STORY

Taxi/Bus Terminal D 1st floor – International Departures















































I have to clarify the rules of check-in for my flight in advance on the website of the airline which services I am using



#### I arrived on the first floor of the Terminal D by bus or taxi










I am coming to the terminal entrance and going in



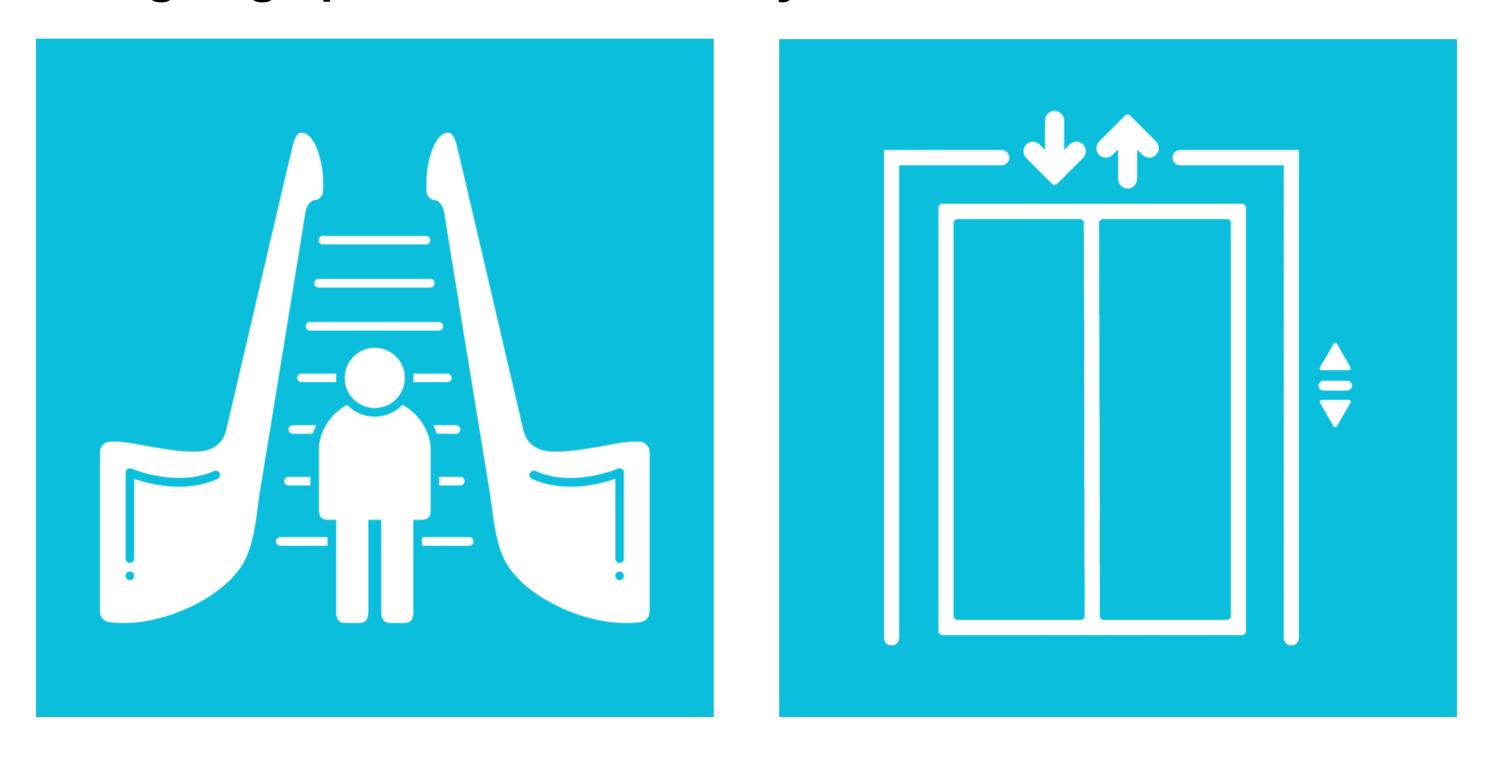


I am showing my air ticket to the officer



#### I am on the first floor of the Terminal


I am going up to the third floor by escalator or lift







I am on the third floor of the Terminal

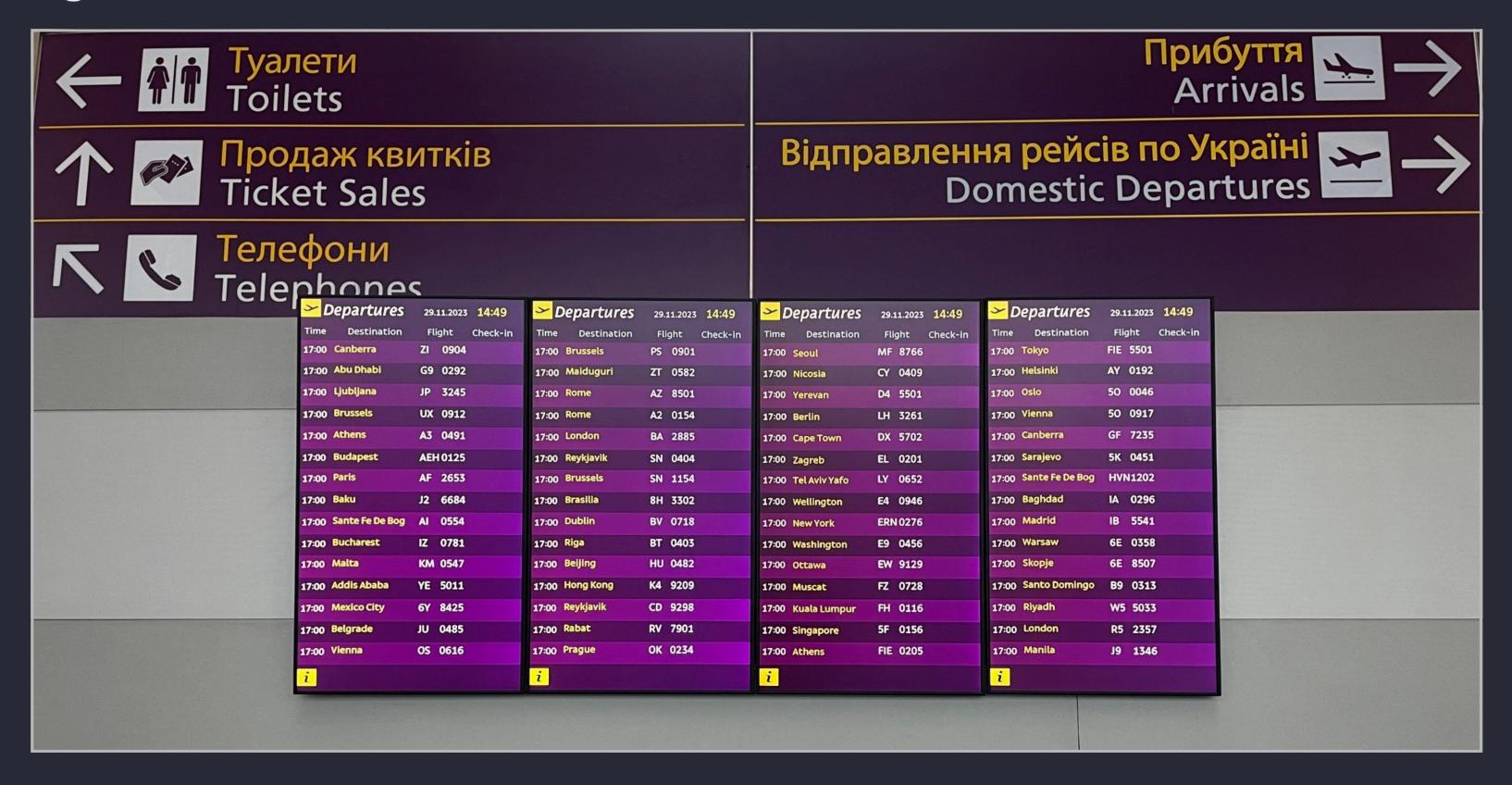




My flight number, its departure time and check-in desk are shown on the information board



# There are 2 more information boards for the right side and for the left side







There is information desk below the board

I can ask questions here to clarify information





There are numbers of check-in counters above them

I am following the information signs

I am finding my check-in counter number and I am coming to it





The queue is standing along stretch barrier taps


I am not going over the barrier






I am waiting in a queue here





If I feel unwell, I will ask an airport employee for help





When it is my turn, I am near the check-in counter

I say hello or use alternative communication cards if possible






I am giving my passport to the airline representative



#### If I have luggage, I put it on a special belt, I can see its weight









The airline official is attaching a luggage tag to my suitcase





The luggage is moving along the belt

Later it will be loaded into the plane



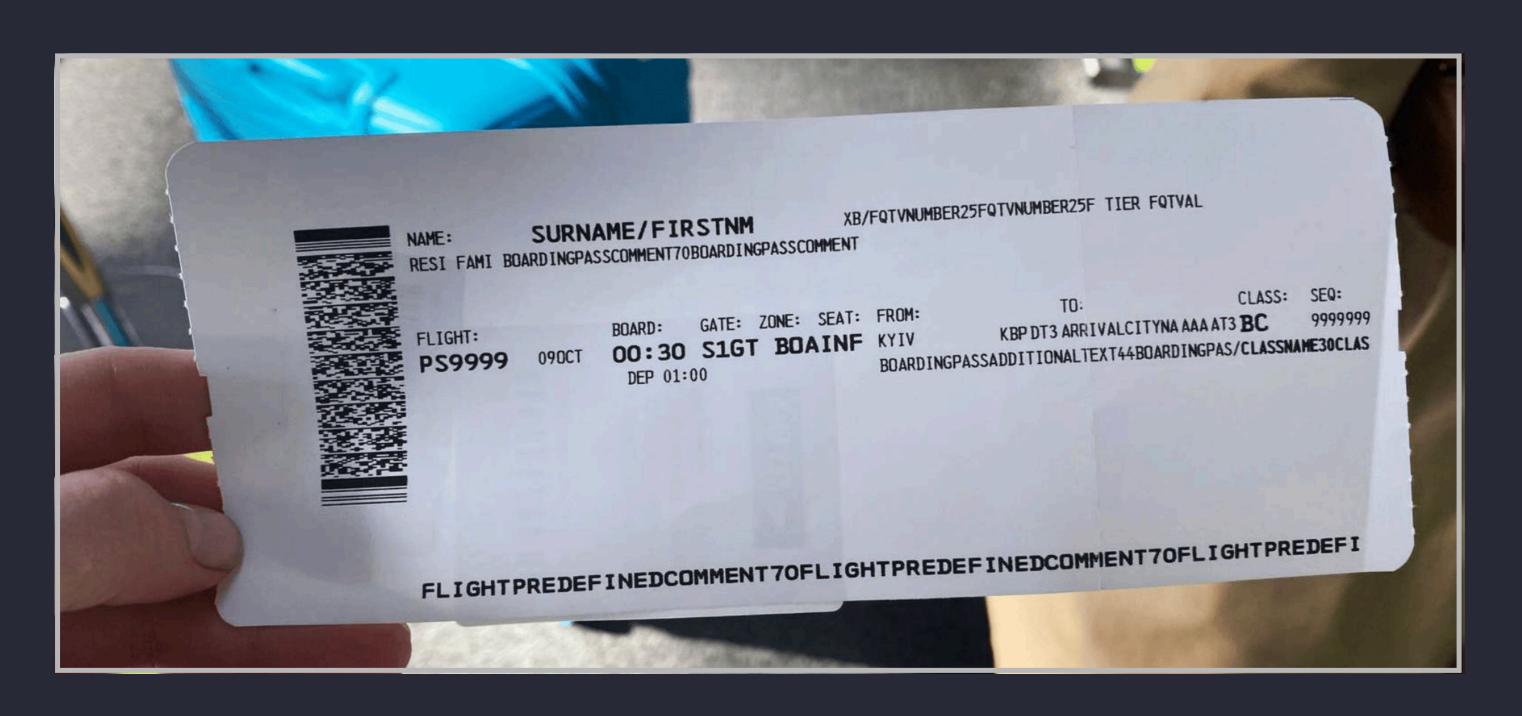


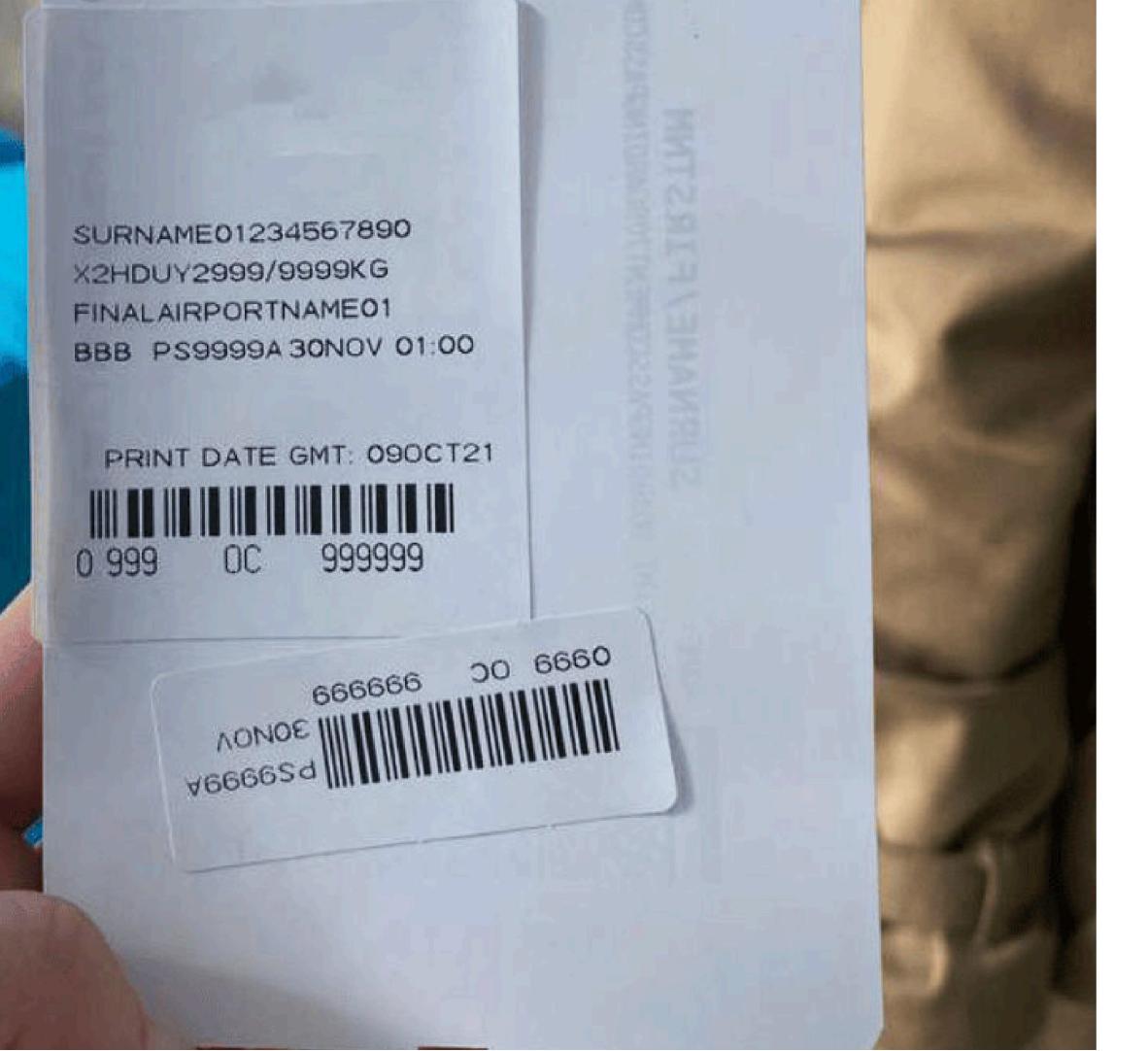
They are also attaching a tag to my hand luggage



### I am given a boarding pass

There are the gate number, boarding and departure time there







I receive stickers with a barcode and information about my baggage

It is important to keep these stickers till the end of the journey






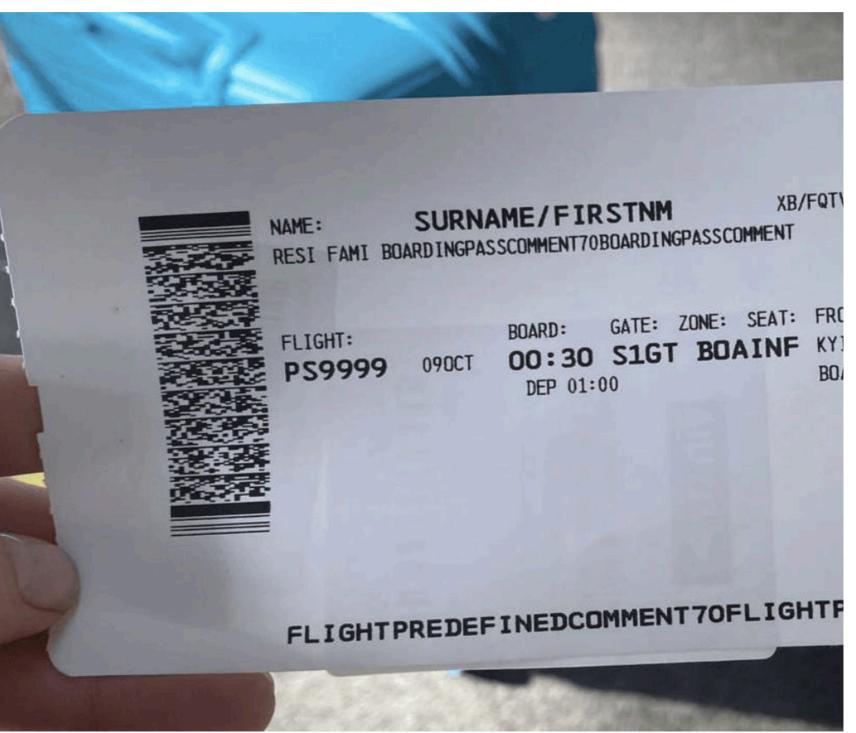
I am going to aviation security control

I can choose a passage for passengers with disabilities or passengers with children



# I am showing my passport and my boarding pass to the aviation security officer









They are checking for prohibited items here

The full list of prohibited items is available <u>here</u>





I am putting my outerwear, hand luggage, electronic devices in containers

After screening, I will take them back







All electronic devices must be placed in separate containers


I will take them back after screening



## If I am asked to take off my footwear, I will take it off and put shoe covers on













I am putting my footwear into a container





I am putting the containers on the belt





I am walking through a metal detector

It may beep if I have metal objects





Aviation security staff can do screening with a special device or manually

This is a standard procedure

I am calm





I am taking my things back

I am going to pass passport control





There may be a queue

I am waiting calmly

The queue can be very long

If I feel unwell

I inform the airport staff about it

If I can, I wait for my turn





I am giving my passport to the passport control officer

The passport control officer can look at my face closely

I am calm





I have to look into the camera when asked

This is a standard procedure





When the passport control officer gives me my documents, I take them and leave the passport control area





I am entering the boarding gate area

I see gate numbers and displays with flight information





I can get all the information I need from the information boards

Information boards are on the walls and columns of the departure hall

I find my gate number and go there




#### Gates D12-D16 are on the floor below, I can go down by escalator or lift







Gates D1A-D1B-D1C are on the floor below, I can go down by escalator or lift





#### I can use the services in the business lounge - the service is paid







#### I can buy something in Duty free shops







I am going to board an aircraft

I am not coming to the door while it is closed

Boarding may be delayed

I am waiting calmly and do not worry






I am calmly waiting for the time to board the plane

There may be a queue



#### I am showing my passport and boarding pass to an official

### He/she is passing me to board the plane











My boarding pass must be scanned



## If my gate is on the first floor, an apron bus will take me to an airstair









If my gate is on the second floor, I am directed to an aircraft airstair through apassenger boarding bridge, either through an exit to an apron bus, or on foot to the aircraft - the route depends on the airline









# I am on the plane - I will have a happy flight

